



COMMUNITY THRU DESIGN

Strategies for Nurturing Resilience in Learning Environments





Morana Medved

Director of Interiors

Artik Art + Architecture

Adjunct Faculty

San Jose State University



Gayatri Medury

Architect / Associate
Artik Art + Architecture



Josh Niederman

Market Development Manager
Learning Environments
One Workplace



Allison Hook

Interiors Job Captain Artik Art + Architecture





Morana Medved



Gayatri Medury



Allison Hook



Josh Niederman



Vanessa Williams



Lele Yu



Bill Gould



Lisa Welty-O'Hare



Learning Objectives



- 1. Establish how the environment can influence community development to build resilience
- Learn how to leverage Evidence-Based Design (EBD) process tools to remove structural biases of participants
- 3. Conduct a hands-on workshop to teach participants how to conduct their own sessions to engage and learn from the stakeholders
- 4. Provide guidance on community-building strategies by focusing on the removal of barriers to maximize
 learning and adaptability



Agenda

9:30 AM – 9:55 AM Research and Case Study Presentation

9:55 AM – 10:35 AM Interactive Workshop

10:35 AM – 11:00 AM Idea Exchange and Takeaways

Community is ...

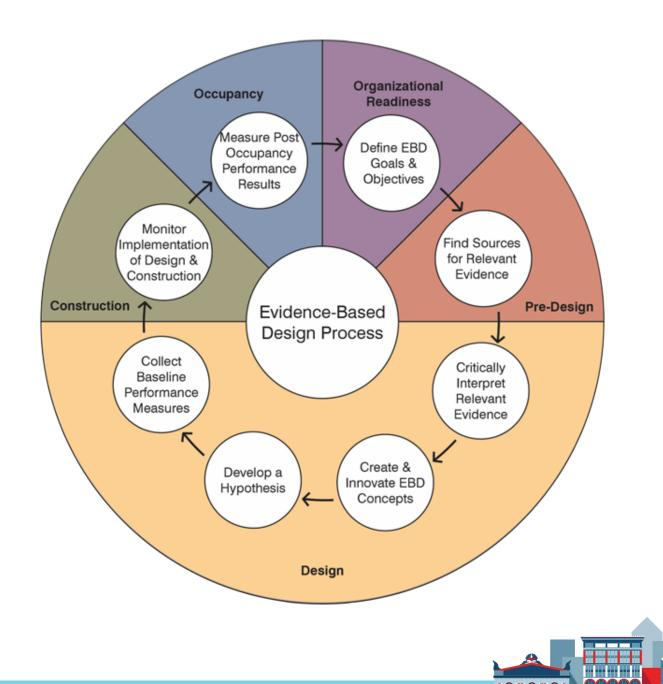


Community is ...



A community is a group of people with a common purpose, shared values, and agreement on goals. Communities have powerful qualities that shape learning and the power to motivate their members to exceptional performance. Communities can also offer comfort, support and a sense of security to their members, all elements that students today struggle to find.









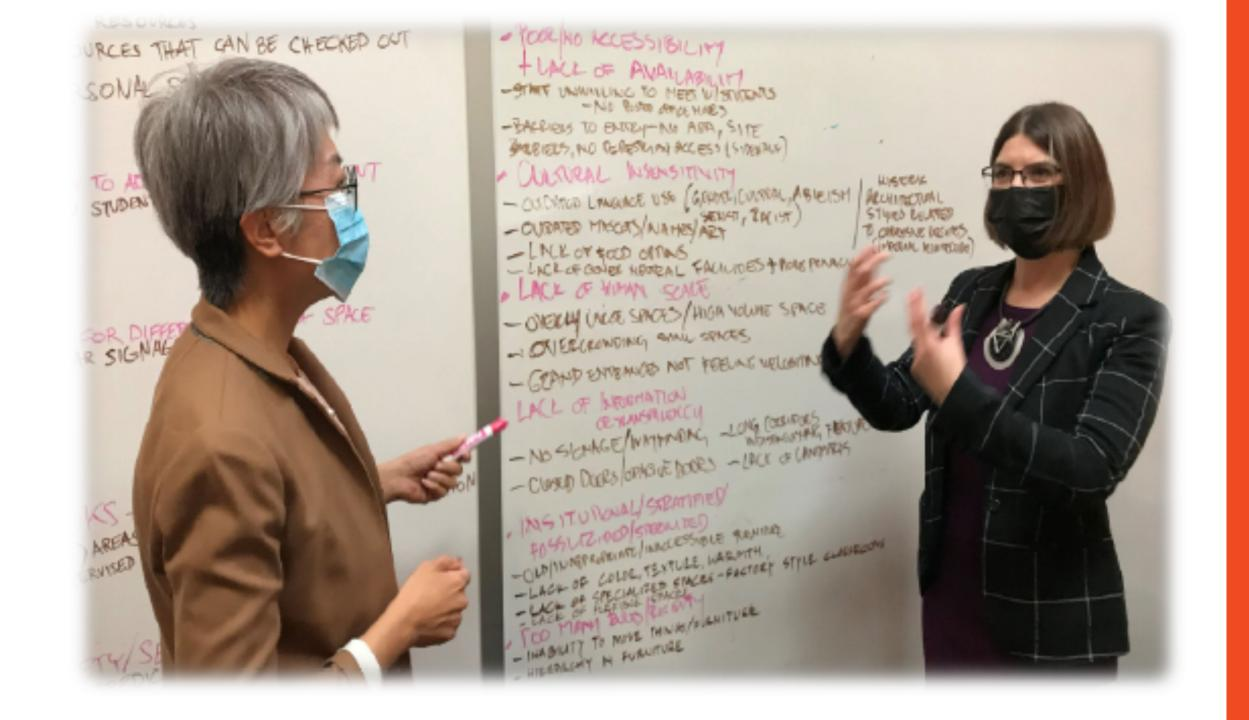


































Cultivating Respectful Relationships

Opportunities for Collaboration









Sense of Common Purpose

Opportunities for Influence & Autonomy




Cultivating Respectful Relationships





Cultivating Respectful Relationships



Sense of Common Purpose






Overfelt High School

Sense of Common Purpose





Opportunities for Collaboration






Opportunities for Collaboration





Opportunities for Influence & Autonomy





Opportunities for Influence & Autonomy



West Valley College & SJSU students

"Coffee makes me feel welcomed."

"We hope to have a space available to use and feel OK to make it a little bit messy."

"A clean space makes me feel respected."

"I have a sense of pride when seeing my work being displayed on the hallway walls."



Privacy

Variety

Comfort

Sanitation

Participatory











NOOK Major Intervention





NOOK Minor Intervention





NOOK

Re-Utilization Intervention



Achieve Academy Overview



Request:

- Stately
- Timeless
- Relevant







Lime Navy Blue Orange

Meaning:

Use School Colors!










Shawna Myers Principal at Achieve Academy

Common Goal:

"Our school should make people say 'Wow!
That looks like a place that loves to learn!"




















































"Bringing together the collective experience of our school team with that of Artik's design team was an **inspiring collaborative experience** that resulted in the creation of a **welcoming, beautiful, and functional learning environment** that sparks imagination for students while also meeting the needs of school staff."

-Shawna Myers





"The whole process has been exciting and enjoyable to watch the transformation of this great facility.

The inspiration of bringing the Achieve Academy color palette and life to the school has been a **fabulous experience**."

-Mary Grace Houlihan

"We have seen how color and imagination have enhanced the original **beauty** of the school as well as made the long hallways feel friendly and fun." -Mary Grace Houlihan





"Finishing the look and feel with new furniture that better meets the needs of a modern learning environment has allowed for more **flexibility**for teachers as well as a safe and fun learning environment."

-Mary Grace Houlihan

Anna Harrison Regenerative Education Facilities Planning and Design

"Ability to form a community is a natural right and instinct and so it will happen naturally if the barriers are removed."





Resilience is...



Community Resilience is...

- Housing Resilience
- Health Resilience
- Economic Resilience
- Access and Functional Needs
- Community Planning
- Social Connectedness



LEED v4.1:

Cities and Communities: Existing

FEMA's Community Resilience Capacity Category:

'Social connectedness and social capital look at the strength of community bonds, and the ways that community members feel connected and responsible for each other's safety and wellbeing.'











MEASURING RESILIENCE

A guide to measuring community resilience in LEED v4.1 Cities and Communities: Existing

September 2019







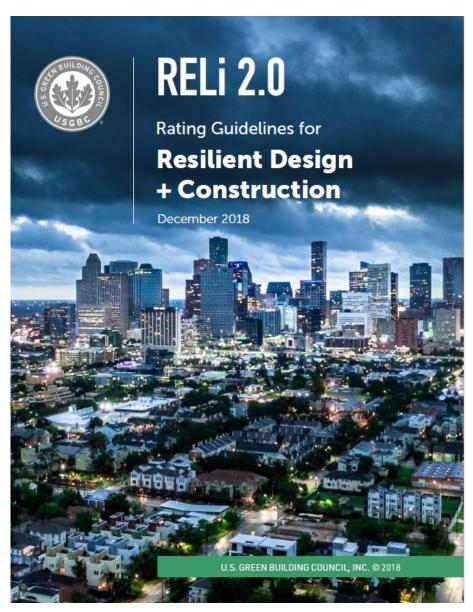












RELi 2.0:

Rating Guidelines for Resilient Design + Construction Community Cohesion, Social + Economic Vitality

CV Req. 1.0 Holistic assessment and collaboration:

'The project team makes a **holistic assessment** of community needs, goals and plans, incorporating meaningful stakeholder input.'



Workshop Agenda



9:55 AM – 10:05 AM Icebreaker Exercise

10:05 AM – 10:15 AM Group Brainstorming

10:15 AM – 10:30 AM Group Discussion

10:30 AM – 10:35 AM Exchange Preparation

Workshop Norms

Share the air – some of us like to talk to think, others think to talk - make space for everyone to share

Keep an open mind – let's engage in constructive discourse around ideas and use "YES AND" to build upon each other's ideas

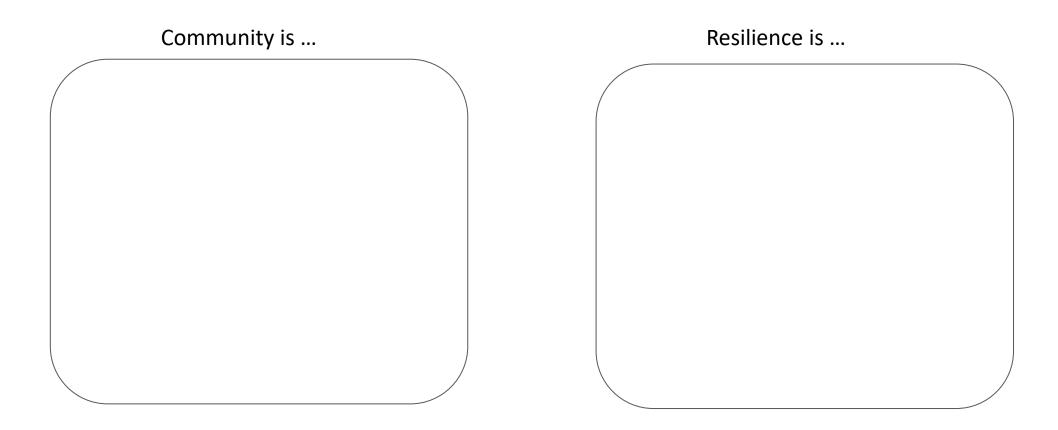
Be here now – participate fully and limit distractions

Be mindful of time – our time today is limited, please be mindful of the time prompts and transition accordingly



Step 1: Icebreaker – 10 minutes

Using the provided post-its share your definitions of community and resilience.



Step 2: Group Brainstorming – 10 minutes

Questions:

What **needs** would you like to address?

What **impediments** do you anticipate?

Use the provided post-its to note your thoughts.



Step 3: Group Discussion – 15 minutes

Questions:

How can you make participants feel welcome and valued?

How can you establish a **common vocabulary**?

How do you identify common priorities?

Each group member should share their ideas in turn. At the end of the discussion take an additional 5 minutes to form a 3-minute conclusion for the exchange and note it in your handout along with any takeaways.





Resources

- One Workplace: Solutions for Learning Environments: https://www.oneworkplace.com/vertical-markets/learning-environments
- ONEder Grant: A Research Grant by One Workplace https://go.oneworkplace.com/oneder-grant
- Building Community in Learning Environments: Evidence-based Interventions to the Built Space
 www.communitythrudesign.com
- Achieve Academy: Igniting Minds through ACT (Activate Critical Thinking) https://www.efcps.org/achieve-academy
- Measuring Resilience: A guide to measuring community resilience in LEED v4.1 Cities and Communities:
 https://www.usgbc.org/resources/measuring-resilience-guide
- RELi 2.0 Rating Guidelines for Resilient Design + Construction
 https://resiliencerisingglobal.org/resilience-toolbox/reli/



Building Community in Learning Environments

Evidence-based Interventions for the Built Environment





"A community is a group of people with a common purpose, shared values, and agreement on goals. Communities have powerful qualities that shape learning and the power to motivate their members to exceptional performance. Community catalyzes deep learning as well as well-being and should be a critical consideration when planning physical and virtual learning spaces."





COMMUNITY THRU DESIGN

Strategies for Nurturing Resilience in Learning Environments

